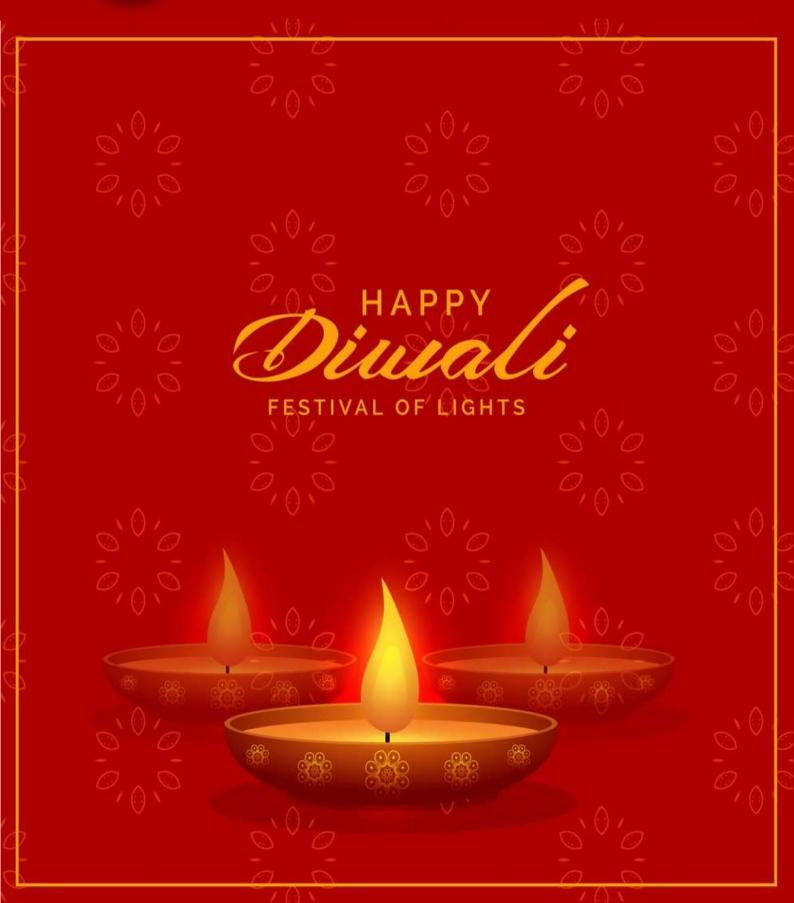


WEEKLY REPORT

26-OCT-2019





WEEKLY REPORT 26-OCT-2019

Market Movement from 21st Oct 2019 to 26th Oct 2019

- Team Gujcot wishes Happy Diwali and prosperous New Year to all cotton friends.
- This week closed in very tight price range. W/W NY December Future closed with minor loss of 26 points. Short covering and technical buy verses trade hedge balanced the market. During the week NY Dec Future traded between 65.70 -63.96.
- Despite sluggish market, US export sales remained better. Demand for US cotton is increasing specially in Pakistan due to very firm domestic prices which crossed 9000 PKR/Maund mark during this week.
- Indian physical market also remained in very short range. Anticipating large crop and slow demand in yarn mills purchased on daily basis but not to build the inventory.
- Rain in some cotton area disturbed the arrivals. Arrivals will remian very slow during next week also due to Diwali Festivals. Arrival during this week remained around 65,000 to 70,000 bales, mainly lead by North India.
- Gujarat arrival was around 20,000 per day in this week but next week it will be very slow or negligible because all APMC will remain close for festival season.
- Now Market will open from 1st November and mostly all ginning factories will start their operation from next month.
- We wish good and stress less earning to everyone in new season.
- Indian basis remained between 5.56 to 5.82.
- Gujarat 29 mm Cotton sold between 39,100 to 39,300 Rs/Candy.
- Indian Rupee remained stable between 71.14 to 70.88 during this week.



WEEKLY REPORT 26-OCT-2019

Global

US Weekly Export Sales

- Net UPLAND sales of 1,40,500 RB for 2019-2020 were down 32 percent from the previous week and 23 percent from the prior 4-week average. Increases primarily for Vietnam (45,900 RB, including 1,200 RB switched from Japan), Pakistan (44,000 RB, including decreases of 2,900 RB), Turkey (11,700 RB), Indonesia (8,200 RB, including 300 RB switched from China), and Thailand (8,000 RB), were partially offset by reductions for Japan (300 RB) and Mexico (100 RB).
- For 2020-2021, net UPLAND sales of 8,400 RB were primarily for Pakistan (5,300 RB) and Guatemala (2,100 RB).
- UPLAND Exports of 1,48,600 RB were down 2
 percent from the previous week and 6
 percent from the prior 4-week
 average Exports were primarily to Vietnam
 - average. Exports were primarily to Vietnam (44,800 RB), Mexico (16,300 RB), South Korea (13,700 RB), China (13,400 RB), and Pakistan (12,200 RB).
- Net sales of PIMA totaling 7,000 RB were up 53 percent from the previous week, but down 1 percent from the prior 4-week average. Increases were primarily for China (2,200 RB), India (1,800 RB, including decreases of 100 RB), Pakistan (1,600 RB, including decreases of 300 RB), and Bangladesh (1,000 RB, including 100 RB switched from Switzerland).
- PIMA Exports of 11,100 RB were up 85 percent from the previous week and 39 percent from the prior 4-week average. The primary destinations were India (6,100 RB), Pakistan (1,500 RB), Thailand (900 RB), Turkey (800 RB), and Bangladesh (800 RB).

US Export Sales	17-Oct-2019			
Marketing Year 2019-20				
Upland Gross Sales	1,43,500			
Cancellation	3,000			
Net Upland Sales	1,40,500			
PIMA Gross Sales	7,400			
Cancellation	400			
Net PIMA Sales	7,000			
Total Gross Sales	1,50,900			
Total Cancellation	3,400			
Total Net Sales	1,47,500			
Shipme	ents			
UPLAND	1,48,600			
PIMA	11,100			
Total Shipment	1,59,700			
Marketing Ye	ar 2020-21			
Net Upland Sales	8,400			
Net PIMA Sales	0			
Total Net Sales	8,400			
All Figures in US	Running Bale			



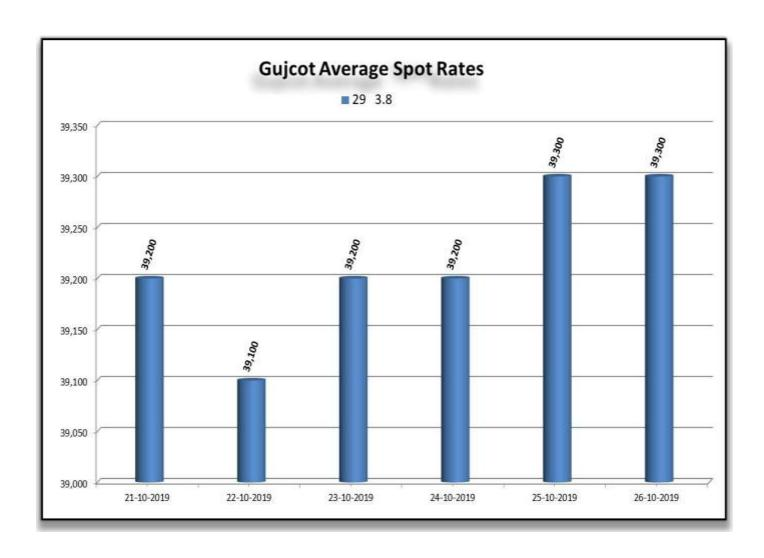
GUJCOT TRADE ASSOCIATION WEEKLY REPORT 26-OCT-2019

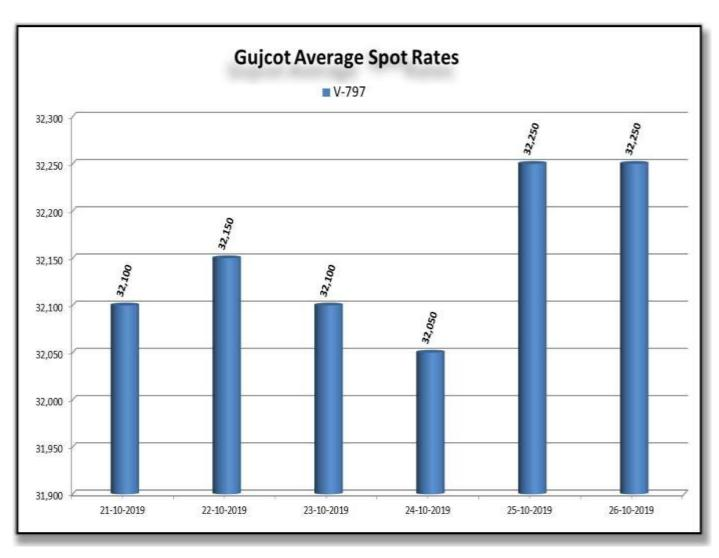
Gujarat Spot Rate Weekly Changes								
.,	Staple Length	Mic.	19-10-2019	26-10-2019	Change	Change (in Per.)		
Variety					w/w	w/w		
Shankar 6	29 mm	3.8	39,400	39,300	-100	-0.25%		
V-797 13 % Trash		31,950	32,250	300	0.93%			
MCX Spot Rate		19,290	18,940	-350	-1.85%			
USD-INR Excha	nge	71.14	70.88	-0.26	-0.37%			

Average Rate of Last week						
		Mic.	Price Range		A 016 D	
Variety	Staple Length		Low	High	Average Of 6 Days	
Shankar 6	29	3.8	39,100	39,300	39,217	
Shankar 6	28.5	3.7	No Quote	No Quote	No Quote	
Shankar 6	28	3.6	No Quote	No Quote	No Quote	
Shankar 6	27	3.2	No Quote	No Quote	No Quote	
Shankar 6	26	3.0	No Quote	No Quote	No Quote	
V- 797 13% Trash		32,050	32,250	32,150		
ſ	MCX Spot Rate			19,290	19,028	
US	USD Exchange Rate			71.14	70.96	

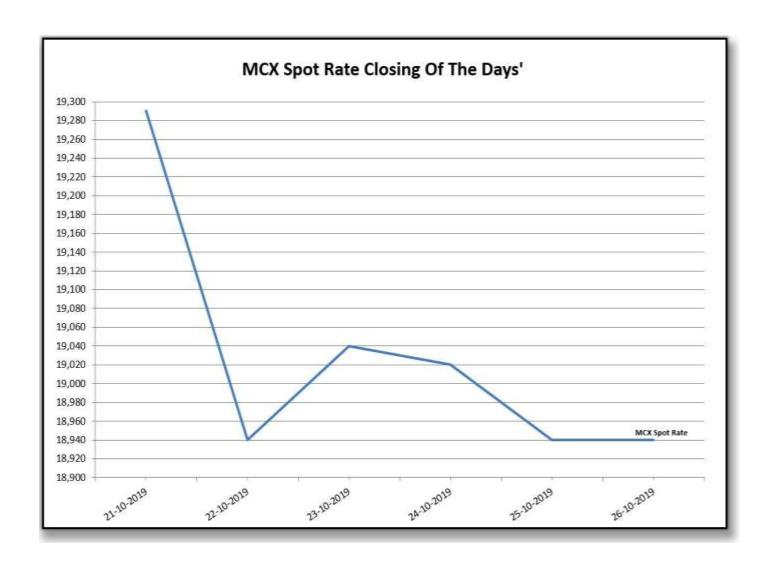
Rate of Last Week						
Date	29 3.8	V-797 MCX Spot Rate		USD-INR Exchange		
21-10-2019	39,200	32,100	19,290	71.14		
22-10-2019	39,100	32,150	18,940	70.93		
23-10-2019	39,200	32,100	19,040	70.91		
24-10-2019	39,200	32,050	19,020	71.01		
25-10-2019	39,300	32,250	18,940	70.88		
26-10-2019	39,300	32,250	18,940	70.88		

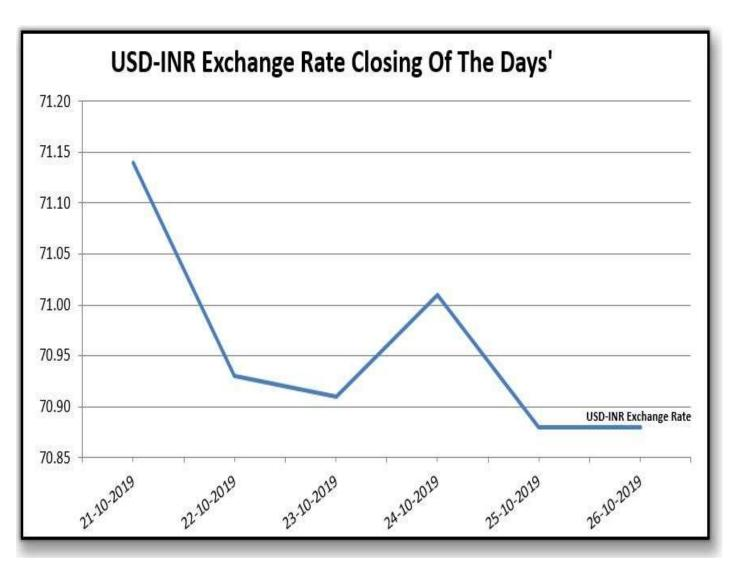






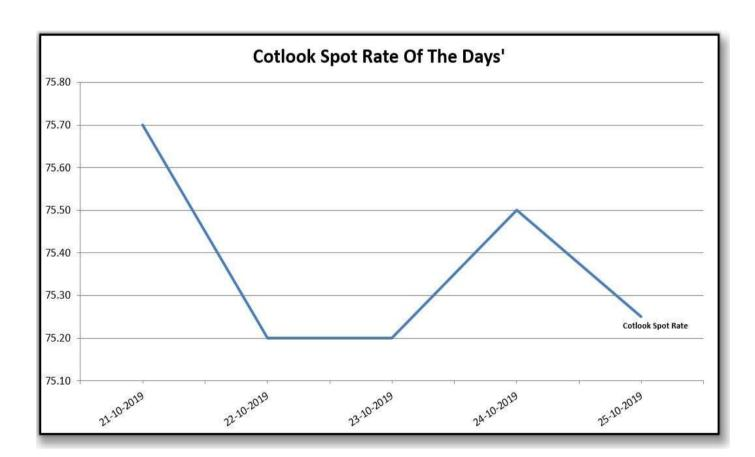


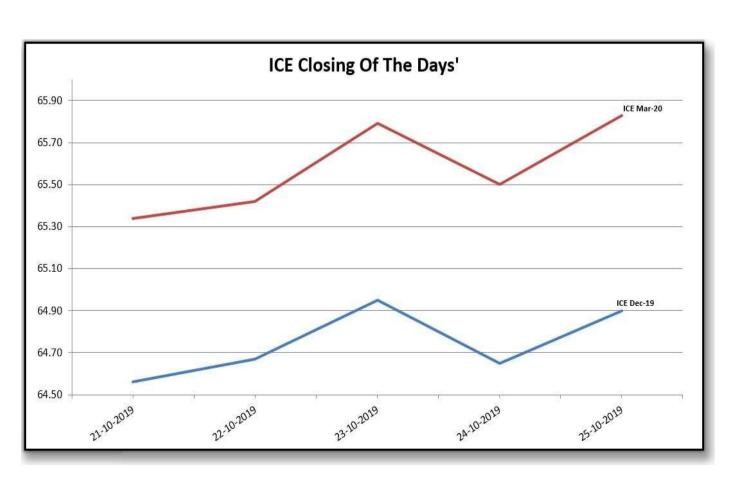






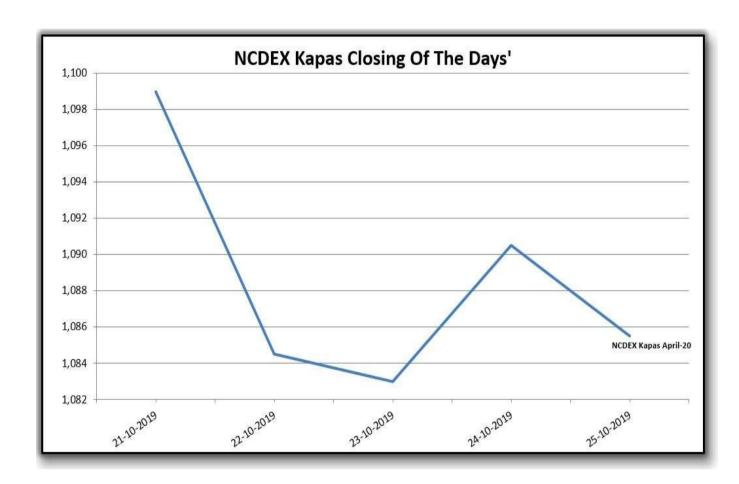
Foreign Indices						
Date	Cotlook	ICI	E			
	Spot Rate	Dec-19	Mar-20			
21-10-2019	75.70	64.56	65.34			
22-10-2019	75.20	64.67	65.42			
23-10-2019	75.20	64.95	65.79			
24-10-2019	75.50	64.65	65.50			
25-10-2019	75.25	64.90	65.83			

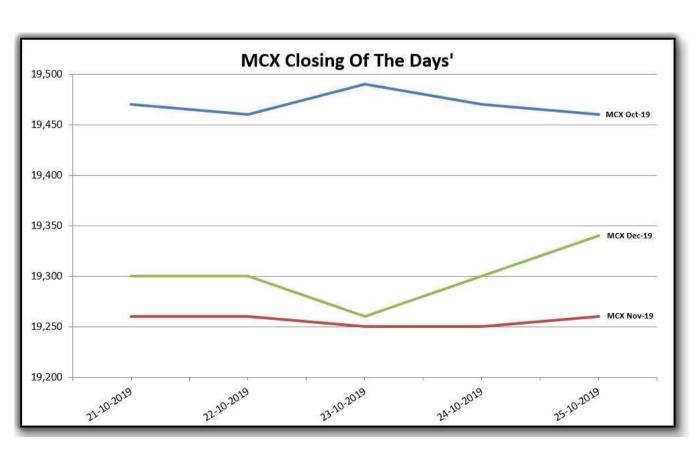






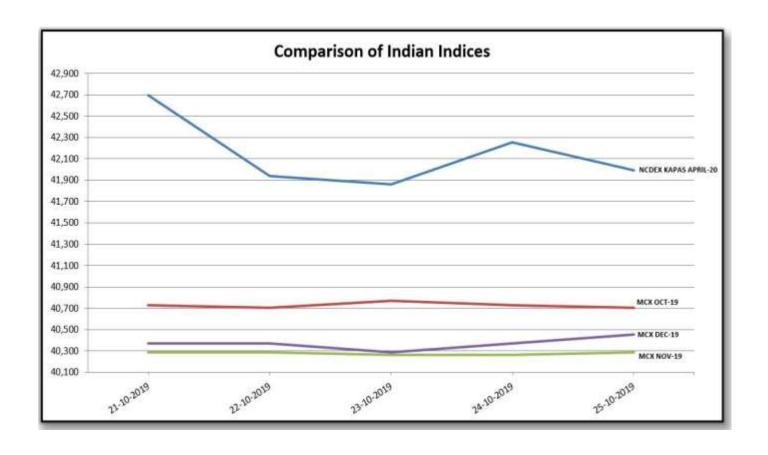
Indian Indices							
D-4-	NCDEX Kapas	мсх					
Date	30-Apr-20	Oct-19	Nov-19	Dec-19			
21-10-2019	1099.00	19,470	19,260	19,300			
22-10-2019	1084.50	19,460	19,260	19,300			
23-10-2019	1083.00	19,490	19,250	19,260			
24-10-2019	1090.50	19,470	19,250	19,300			
25-10-2019	1085.50	19,460	19,260	19,340			





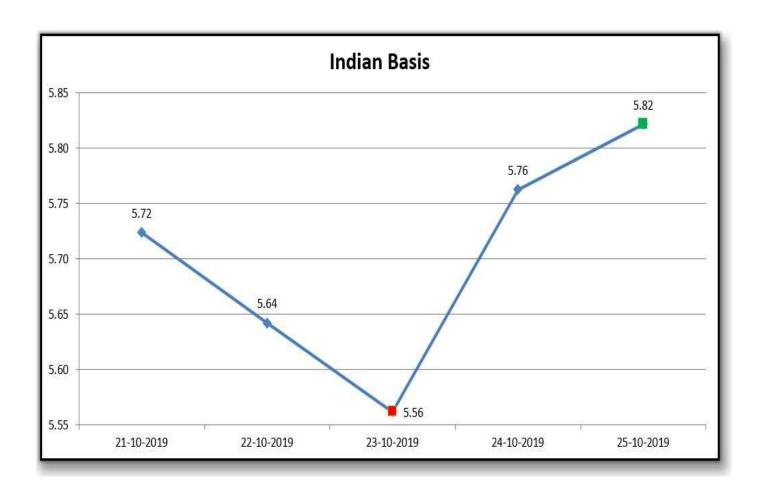


Indian Indices in Candy Rate						
Data	NCDEX Kapas	NCDEX Kapas				
Date -	April	Oct-19	Nov-19	Dec-19		
21-10-2019	42,698	40,725	40,286	40,370		
22-10-2019	41,940	40,704	40,286	40,370		
23-10-2019	41,861	40,767	40,265	40,286		
24-10-2019	42,254	40,725	40,265	40,370		
25-10-2019	41,992	40,704	40,286	40,453		





Indian Basis							
DATE	29 MM	USD-INR	CENTS/LB	ICE DEC	BASIS		
21-10-2019	39,200	71.14	70.28	64.56	5.72		
22-10-2019	39,100	70.93	70.31	64.67	5.64		
23-10-2019	39,200	70.91	70.51	64.95	5.56		
24-10-2019	39,200	71.01	70.41	64.65	5.76		
25-10-2019	39,300	70.88	70.72	64.90	5.82		





GUJCOT TRADE ASSOCIATION WEEKLY REPORT 26-OCT-2019

IN THE WEEK AHEAD

- Monday at 3:00 p.m. Central Crop Progress and Conditions
- Thursday at 7:30 a.m. Central Export Sales Report
- Thursday at 2:30 p.m. Central Cotton-On-Call
- Friday at 2:30 p.m. Central Commitments of Traders

One stop solution for all cotton related reports and information.

Visit https://www.gujcot.com. It's updated every day in real time.

You can view

- Gujarat Daily Spot Rate at 5:30 pm and Historical Data
- Gujarat Latest Pressing Report and Historical Data
- Daily Weather Report
- Cotton Advisory Board Balance sheet and Area, Production, Yield reports from cotton season 1991-1992 to 2017-2018 estimate available from Menu->Reports
- All Historical Gujcot Weekly Reports Menu->Reports
- All India Cotton Sowing data
- Gujarat Cotton Sowing District wise Report
- US Export Sales Report
- US Crop Progress Report
- China Cotton Auction Update
- International Cotton Indices and Spot Rates.
- USDA WASDE Report
- ICE Cotton On Call Report
- And All other National & International reports and upcoming events

Report Sponsors:

Click on Sponsor's Logo to visit Sponsor's Website







Report prepared by

Kalpesh Patel

Manager

Gujcot Trade Association